Parasquare 5 RFK2 Retrofit System

More Light : Less Money

Before

Standard 1/2” Silver Louver

Standard Prismatic Lens

After

Parasquare 5 RFK2 Retrofit System

What is the Parasquare 5 RFK2 Retrofit System?

- Replaces the existing: Light Fixture, Door Frame and Lens Assembly
- Helps reduce glare on computer screens
- Similar Efficiency and Light Distribution as a Pattern 12 Prismatic Lens

Can be Stocked in 2’x4’ and 2’x2’ Sizes WITHOUT Additional Cutting or Fabrication

Parasquare 5 has the Light Transmission of a Lens with the Control of a Louver

PARASQUARE 5 with Aluma-Lux (Semi-Specular) Finish

- The Look of Aluminum at the Price of Plastic
- Finish will not be affected by normal contamination
- Pleasant luminance without annoying brightness, dust, and fingerprints
- No cave effect as with standard specular silver louver

Parasquare 5 RFK2 Retrofit System

How to Order



RFK2-24/P5-24 (Specular Silver) = 4 per carton

RFK2-22/P5-22 (Specular Silver) = 8 per carton

RFK2-24/P5-24-A (Aluma-Lux) = 4 per carton

RFK2-22/P5-22-A (Aluma-Lux) = 8 per carton





How to Install

ANY Lay-in Light Fixture that has an existing Lens, Louver, or Eggcrate installed

Remove and discard existing door frame

Move fixture into the plenum area



Install "outer" frame of RFK2 into T-bar

Place the fixture on top of the "outer" RFK2 frame



Install the "inner" RFK2 with P5 Frame into the "outer" frame

Close and latch together

New Parasquare 5 RFK2 System!
More Light : Less Money!

SLP LIGHTING
1400 S. Old Highway 141 Fenton, MO 63026 USA
www.slplighting.com Phone: 800-248-0224 Fax: 600-4108